PRSG20250625

PARCEL INFO

City of Puyallup Development & Permitting Services ISSUED PERMIT			
Building	Planning		
Engineering	Public Works		
Fire	Traffic		

Parcel: 6021010051

Zone: CCX

Parcel Area: 32.896 acres

Site Address:

3500 South Meridian Unit #960

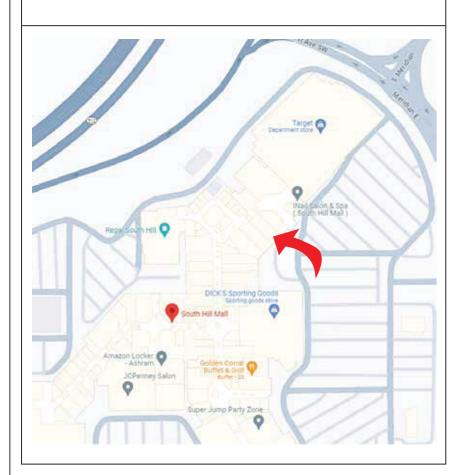
Puyallup, WA 98373

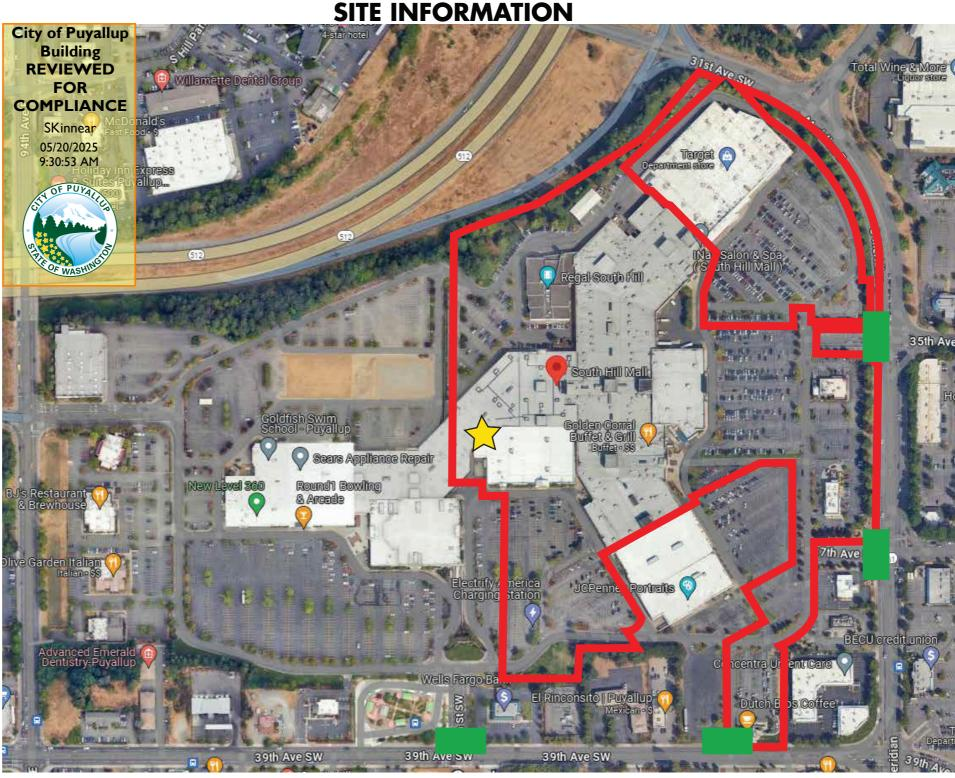
Property Taxpayer:

CAFARO NORTHWEST PARTNERSHIP PO BOX 586

www.clearwaysigns.com

ANNANDALE, NJ 08801





Proposed Sign

Property Line

Building Frontage

Sign to be installed inside the mall premises Four (4) Driveways



PSS_Puyallup_Takkra_Halo Letters (253) 314 5623

Job Order:		Date created: May 02, 2025	Date revised:
Sign Type: Reverse Pan Channel Lettering; Dimensional letters		Approval:	
Size: 158.4" W x 23.3" H			

Sign Setback

Driveway

IMPOSED SIGN





The approved construction plans, documents, and all engineering must be posted on the job at all inspections in a visible and readily accessible location.

Full sized legible color plans are required to be provided by the permitee on site for inspection.

Approval of submitted plans is not an approval of omissions or oversights by this office or non compliance with any applicable regulations of local government. The contractor is responsible for making sure that the building complies with all applicable codes and regulations of the local government.

City of Puyallup

Building

EXISTING BUILDING





PSS_Puyallup_Takkra_Halo Letters

Job Order:

Date created: May 02, 2025

Sign Type: Reverse Pan Channel Lettering; Dimensional letters

Approval:

Size: 158.4" W x 23.3" H (Scale 1:15)

SIGN DETAILS

Illuminated 2.5" Reverse Pan Channel Lettering

No Trimcap; 2.5" Green Return; Minimum Letter Stroke: 1.5"; 1" Stand Off

Dimensional Letters; 1/2" HDU, painted green

Minimum Letter Stroke: 1.2"

Qty: 1

158.4" MAKKRAM

PRSG2025062 Dimensional Letters Stand Off

Channel Letters

Green (PMS 570 C)

Engineering Public Works

Building

MATERIAL/COLOR CALLOUT



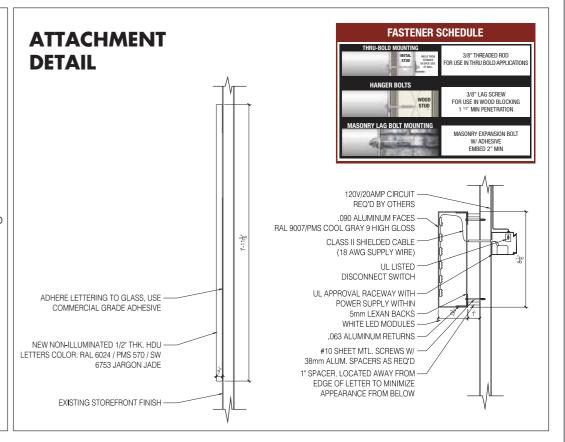
- **ALUMINUM FACE WITH PRINTED VINYL**
- 1/2" HDU #15, PAINTED GREEN
- WHITE LED
- R1 BLACK ALUMINUM RETURN

GENERAL NOTES

- 1. INSTALLATION OF THIS SIGN SHALL CONFORM TO THE REQUIREMENTS OF ARTICLE 600 OF NEC, Ul48, UL 2161 COMPLIANT AND/OR OTHER APPLICABLE LOCAL CODES.

FRONT VIEW (SCALE 1:15)

- ALL BRANCH CIRCUITS FOR SIGNS MUST BE TOTALLY DEDICATED TO SIGNS (INCLUDING DEDICATED GROUND AND DEDICATED NEUTRALPER CIRCUIT).
- SIGN CIRCUITS MUST NOT BE SHARED.
- PROPERTY SIZED GROUND WIRE THAT CAN BE TRACKED TO THE BREAKER PANEL MUST BE PROVIDED.
- 3. UL AND DATA LABELS REQUIRED.
- SIGNS ARE INTENDED TO BE INSTALLED IN ACCORDANCE WITH THE INSTALLATION INSTRUCTIONS PROVIDED WITH THE SIGN SECTIONS AND THE NEC. AUTHORITIES HAVING JURISDICTION ARE RESPONSIBLE FOR THE ULTIMATE DECISION TO APPROVE AN INSTALLATION.





www.clearwaysigns.com

lob Order: Date created: Date revised: May 02, 2025 Approval: Sign Type: Reverse Pan Channel Lettering; Dimensional letters Size: 158.4" W x 23.3" H (Scale 1:15)

PSS_Puyallup_Takkra_Halo Letters

The design depicted herein is the sole property of Clearway Signs, and may not be reproduced in whole or in part without prior written consent. Actual color, letter sizes and graphic layout may vary slightly due to the properties of materials Colors may vary depending on media substrate. This sign is intended to be installed in accordance with Article 600 of the National Electrical Code and/or other applicable local codes